

Thursday, March 02, 2017

FX Themes/Strategy/Trading Ideas

- Except against the AUD, the USD (bolstered by a firmer UST curve as bond markets continued to play catch up) firmed across G10 on Wed with the JPY leading the way lower. The USD remained underpinned by hawkish Fed comments from Tue (Brainard, a perennial dove, on Wed also noted "continued progress in the labor market", hike "will likely be appropriate soon"), while Jan Core PCE came in as expected, Feb ISM came in better than expected (57.7), and the Beige Book described the labor market as "tight". Trump's address before Congress offered little new details with only equities deriving support from his speech.
- Meanwhile, EM FX turned in a mixed performance on Wed (although Asian FX retreated), partially supported by positive investor appetite while global risk appetite levels continued to be buoyed by positive equities. On this front, the FXSI (FX Sentiment Index) dipped further into Risk-On territory on Wed.
- All eyes will now turn to Fischer and Yellen (as well as Mester, Evans, and Powell) scheduled for Fri while no scheduled Fed appearances are slated for today. We expect our long standing short term dollar skepticism to be further eroded if Fed speak on Fri is full-on hawkish – signaling a hike this month (a view that market-implied pricing have shifted towards in recent sessions). For today, ones to watch include Aussie trade (0030 GMT), BNM (0700 GMT), Singapore's PMI (1300 GMT), as well as EZ CPI.
- In a nutshell, markets are trading along familiar fault lines. Inherent USD strength is being manifested efficiently via the JPY, while a positive risk appetite complexion and a global reflation play is floating the likes of the AUD instead.
- With the GBP continuing to struggle on the upside even in the absence of adverse Brexit headlines and with the broad dollar concurrently attempting to gain traction of late, we closed out our 25 Jan 17 idea to be tactically long GBP-USD (spot ref: 1.2528) at 1.2383 this morning for an implied -1.26% loss.
- Although the USD-CAD may be looking technically stretched on the upside, we see scope for further upside in the near term with the Bank of Canada expected to remain static on 01 Mar 17 (accompanied by largely neutral forward guidance despite the recent uptick in inflation readings), putting into sharp relief the increasingly hawkish rhetoric from the Fed. From a spot ref of 1.3326 on Wednesday, we target 1.3605 and place a stop at 1.3185.

Corporate FX & Structured Products Tel: 6349-1888 / 1881 Fixed Income & Structured Products Tel: 6349-1810

Investments & Structured Product Tel: 6349-1886

Interest Rate Derivatives Tel: 6349-1899

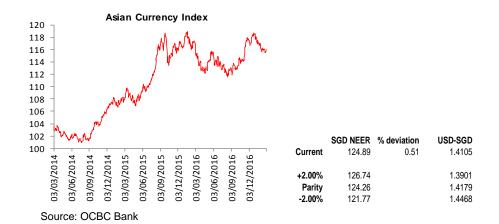
Treasury Research & Strategy Tel: 6530-4887

Emmanuel Ng +65 6530 4073 ngcyemmanuel@ocbc.com

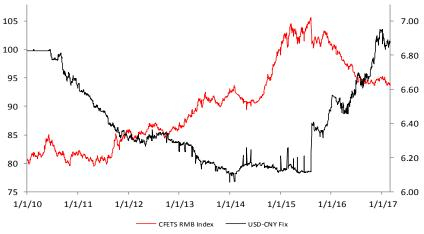


Asian FX

- Despite positive cues from China's latest PMIs and a supported net portfolio capital inflow environment (positive Asian equities this morning), Asian FX are still expected to be subservient to further broad dollar gains multisession. As such, expect the ACI (Asian Currency Index) to remain supported in the near term, and it remains to be seen if the Index can remain detached from the DXY for much longer.
- SGD NEER: The SGD NEER is softer on the day at around +0.50% above its perceived parity (1.4179) this morning. Given the broad dollar backdrop, NEER-implied USD-SGD thresholds are also firmer on the day, with +1.0% at 1.4038 although useable space is likely limited to around +0.80% (1.4066) at a stretch. Note that various vol indicators (for the NEER and USD-SGD) remain somewhat elevated. Meanwhile, expect initial resistance at 1.4130 ahead of 1.4165 amidst a slightly supported tone intra-day.



 CFETS RMB Index: This morning, the USD-CNY mid-point rose (largely as expected) to 6.8809 from 6.8798 yesterday, lifting the CFETS RMB Index further for the third consecutive session to 94.09.



CFETS NEER vs. USD-CNY mid-point

Source: OCBC Bank, Bloomberg

G7

EUR-USD





USD-JPY

continued to sink in sympathy with heavy short term implied valuations. In the near term, the overhang from a supported dollar may threaten the 1.0500 floor, ahead of 1.0460.

> 3-Nov-16 3-Jan-17

3-Jul-1 3-Sep-`

Source: OCBC Bank

128

123

118

113

108 103 98 • **USD-JPY** Any further ability the USD-JPY to sustain above 114.00 113.77 and 114.00 may denude our top heavy posture for the pair going ahead. Short term implied valuations have also flicked higher slightly with earliest resistance now seen around 114.50.

expected at +2.2% yoy with Bundesbank's

Weidmann also sounding hawkish on inflation

prospects. In addition, despite slightly alleviating

French Presidential election concerns, EUR-USD

German Feb CPI was a hotter than

Source: OCBC Bank

3-May-15 3-Jul-15 3-Sep-15 3-Nov-15

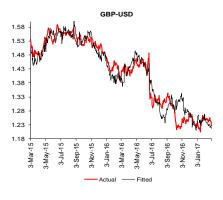
3-Mar



3-Jan-

3-Mar-3-May-

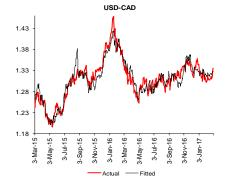
Source: OCBC Bank



Source: OCBC Bank

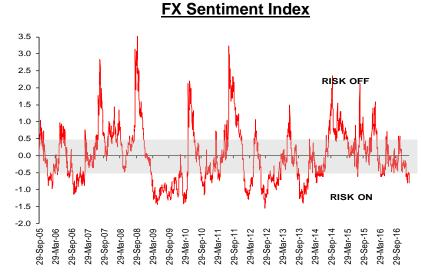
- AUD-USD A softer than expected Australian Jan trade surplus this morning deflated the AUD-USD slightly. Meanwhile, short term implied valuations have rebounded slightly despite Fed rhetoric. In the near term, expect some consolidative price action within 0.7620 and 0.7700. Elsewhere, the RBNZ's Wheeler was essentially neutral (risks are "equally weighted") in his comments late Wed, continuing to prop up the AUD-NZD.
- **GBP-USD** GBP-USD decayed below 1.2300 on Wed as it continued to shadow short term implied valuations lower. The Feb manufacturing PMI missed the mark at 54.6 and further baggage from A50 headline risks may continue to keep the pair on a slippery slope. Nearest technical support is expected into 1.2240, before 1.2200.





Source: OCBC Bank

• USD-CAD The Bank of Canada remained static at 0.50% as widely expected, noting "persistent economic slack" and "significant uncertainties". After surfacing above 1.3310, expect potential for further headroom afforded by firmer short term implied valuations although this is caveated by slightly overbought conditions. Expect resistance levels on approach of 1.3350 and 1.3388.



Source: OCBC Bank

				1		orrela	ation	Matr	ix			
Security	DXY	USGG10	CNY	SPX	MSELCA	CRY	JPY	CL1	VIX	ITRXEX	CNH	EUR
DXY	1.000	-0.038	0.409	0.897	0.801	-0.464	0.596	0.420	0.339	-0.500	0.845	-0.970
CHF	0.953	-0.123	0.457	0.862	0.809	-0.528	0.580	0.488	0.283	-0.397	0.837	-0.973
CNH	0.845	-0.178	0.395	0.668	0.690	-0.336	0.589	0.205	0.101	-0.151	1.000	-0.858
PHP	0.792	-0.204	0.301	0.918	0.823	-0.665	0.260	0.718	0.551	-0.501	0.602	-0.823
MYR	0.737	0.057	0.207	0.699	0.858	-0.135	0.595	0.187	0.048	-0.177	0.778	-0.743
JPY	0.596	0.681	0.323	0.389	0.379	0.227	1.000	0.133	-0.025	-0.462	0.589	-0.548
CAD	0.532	-0.254	0.324	0.518	0.252	-0.652	0.201	0.150	0.656	-0.324	0.481	-0.551
CNY	0.409	0.099	1.000	0.136	0.078	-0.138	0.323	-0.019	-0.028	0.013	0.395	-0.400
IDR	0.377	0.229	0.437	0.474	0.387	-0.306	0.218	0.501	0.482	-0.433	0.040	-0.368
AUD	0.343	0.201	-0.160	0.543	0.619	0.020	0.199	0.598	0.305	-0.511	0.019	-0.280
SGD	0.005	0.384	0.279	-0.313	-0.055	0.569	0.463	-0.558	-0.621	0.379	0.248	0.041
USGG10	-0.038	1.000	0.099	-0.097	-0.153	0.544	0.681	-0.049	-0.021	-0.463	-0.178	0.170
KRW	-0.299	0.379	0.389	-0.536	-0.287	0.692	0.242	-0.390	-0.552	0.460	-0.013	0.346
THB	-0.506	0.389	0.253	-0.655	-0.446	0.778	0.035	-0.382	-0.501	0.387	-0.401	0.512
CCN12M	-0.518	0.449	-0.004	-0.463	-0.376	0.695	0.051	0.090	-0.424	0.117	-0.442	0.543
GBP	-0.561	-0.152	-0.172	-0.623	-0.278	0.405	-0.381	-0.310	-0.580	0.674	-0.356	0.500
TWD	-0.685	0.054	0.060	-0.884	-0.838	0.512	-0.245	-0.553	-0.478	0.562	-0.364	0.707
INR	-0.830	0.196	-0.020	-0.789	-0.708	0.415	-0.436	-0.560	-0.366	0.403	-0.755	0.820
NZD	-0.884	-0.030	-0.290	-0.755	-0.728	0.256	-0.712	-0.375	-0.175	0.341	-0.920	0.866
EUR	-0.970	0.170	-0.400	-0.879	-0.849	0.543	-0.548	-0.424	-0.324	0.369	-0.858	1.000

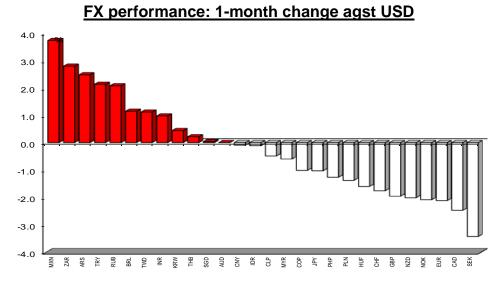
Source: Bloomberg



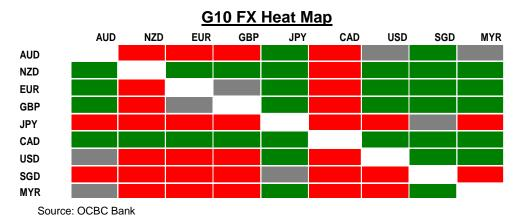
Immediate technical support and resistance levels

	S2	S1	Current	R1	R2
EUR-USD	1.0494	1.0500	1.0533	1.0600	1.0608
GBP-USD	1.2200	1.2261	1.2279	1.2300	1.2313
AUD-USD	0.7600	0.7617	0.7656	0.7700	0.7715
NZD-USD	0.7102	0.7133	0.7139	0.7142	0.7200
USD-CAD	1.3300	1.3315	1.3352	1.3388	1.3400
USD-JPY	111.60	113.00	113.96	114.00	114.32
USD-SGD	1.4002	1.4100	1.4107	1.4200	1.4235
EUR-SGD	1.4800	1.4810	1.4858	1.4900	1.5101
JPY-SGD	1.2360	1.2364	1.2380	1.2400	1.2450
GBP-SGD	1.7303	1.7311	1.7322	1.7400	1.7639
AUD-SGD	1.0750	1.0770	1.0800	1.0942	1.0960
Gold	1203.23	1215.63	1246.70	1261.62	1264.90
Silver	18.06	18.30	18.38	18.40	18.48
Crude	53.70	53.70	53.72	53.80	54.66

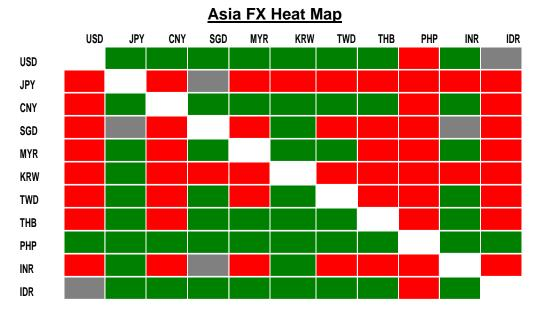
Source: OCBC Bank



Source: Bloomberg







Source: OCBC Bank



					<u>FX Tr</u>				
	Inception		B/S	Currency	Spot	Target S	top/Trailing Stop	Rationale	
	TACTICAL								
1	12-Jan-17	n-17		USD-JPY	114.63	110.50 116.75		Downward consolidation post- Trump press conference	
2	12-Jan-17	12-Jan-17 B		AUD-USD	AUD-USD 0.7463 0.7880 0.7560		Reflation may dominate as the Trump trade pauses		
3	20-Jan-17		s	USD-SGD	1.4240	1.3775	1.4125	Potential for Trump's inauguration to disappoint USD bulls	
4	22-Feb-17		s	EUR-USD	1.0548	1.0265	1.0695	Potential near term USD strength, brewing EZ political risks	
5	01-Mar-17		в	USD-CAD	1.3326	1.3605	1.3185	BOC static in March, sharp contrast with Fed's recent posture	
	STRUCTUR	NL.							
6	25-Oct-16		В	USD-SGD	1.3919	1.4630	1.3560	Bullish dollar prospects, negative space for SGD NEER	
7	22-Nov-16		в	USD-JPY	110.81 123.40 104.50		104.50	Potential for a more activist Fed, static BOJ	
8	28-Nov-16		s	EUR-USD	1.0641	0.9855	1.1035	USD in ascendance, poiltical risk premium in EZ	
9	14-Feb-17				JSD-CAD Put 055; Strikes: 1		Underlying growth theme in spite of the Trump/FOMC trade		
10	22-Feb-17			Bullish 2M AUD-USD 1X1.5 Call Spread Spot ref: 0.7688; Strikes: 0.7677, 0.8041 Cost: 1.19%				Global reflation trade, Fed expeted to hike later rather than sooner	
	Inception	Close	B/S	Currency	Spot		Close	Rationale	P/L (
1	09-Jan-17	06-Feb-17	S	USD-CAD	1.3264		1.3135	Supportive crude and labor market numbers	0.9
2	18-Jan-17	21-Feb-17	в	EUR-USD	1.0688		1.0588	Dollar hiccup, hint of inflation in EZ	-1.1
3	16-Feb-17	22-Feb-17	S	USD-CAD	1.3060		1.3127	Global reflation, supportive domestic data, USD hesitation	-0.!
4	25-Jan-17	01-Mar-17	в	GBP-USD	1.2528		1.2383	Subsidence of acute A50 concerns in the short term	-1.2
-	* realized							Jan 2017 Return	-6.7
								2016 Return	

FX Trade Ideas

Source: OCBC Bank



This publication is solely for information purposes only and may not be published, circulated, reproduced or distributed in whole or in part to any other person without our prior written consent. This publication should not be construed as an offer or solicitation for the subscription, purchase or sale of the securities/instruments mentioned herein. Any forecast on the economy, stock market, bond market and economic trends of the markets provided is not necessarily indicative of the future or likely performance of the securities/instruments. Whilst the information contained herein has been compiled from sources believed to be reliable and we have taken all reasonable care to ensure that the information contained in this publication is not untrue or misleading at the time of publication, we cannot guarantee and we make no representation as to its accuracy or completeness, and you should not act on it without first independently verifying its contents. The securities/instruments mentioned in this publication may not be suitable for investment by all investors. Any opinion or estimate contained in this report is subject to change without notice. We have not given any consideration to and we have not made any investigation of the investment objectives, financial situation or particular needs of the recipient or any class of persons, and accordingly, no warranty whatsoever is given and no liability whatsoever is accepted for any loss arising whether directly or indirectly as a result of the recipient or any class of persons acting on such information or opinion or estimate. This publication may cover a wide range of topics and is not intended to be a comprehensive study or to provide any recommendation or advice on personal investing or financial planning. Accordingly, they should not be relied on or treated as a substitute for specific advice concerning individual situations. Please seek advice from a financial adviser regarding the suitability of any investment product taking into account your specific investment objectives, financial situation or particular needs before you make a commitment to purchase the investment product. OCBC and/or its related and affiliated corporations may at any time make markets in the securities/instruments mentioned in this publication and together with their respective directors and officers, may have or take positions in the securities/instruments mentioned in this publication and may be engaged in purchasing or selling the same for themselves or their clients, and may also perform or seek to perform broking and other investment or securities-related services for the corporations whose securities are mentioned in this publication as well as other parties generally.

Co.Reg.no.:193200032W